

#### **Market Cues**

Indian markets are likely to open negative tracking global indices and SGX Nifty.

The US stocks showed a significant downturn over the course of the session. The major averages pulled back well off their best levels before eventually closing in negative territory. The Dow dipped by 0.1 percent to 22,654 and the Nasdaq fell by 0.3 percent to 7,887.

UK stocks followed global peers higher on Tuesday as the coronavirus pandemic appeared to be slowing down in the worst-hit countries. The FTSE 100 rose by 2.2 percent to 5,707.

On domestic front, Indian shares posted strong gains on Tuesday, with key benchmark indexes rising around 9 percent, the most since May 2009, as the spread of the coronavirus appeared to slow down somewhat globally and investors looked for more central bank and government stimulus to counter the economic fallout from the pandemic. The benchmark BSE Sensex rallied by 9 per cent to 30,067.

## **News Analysis**

States can borrow Rs 3.2 trillion in April-Dec after discussions with RBI

Detailed analysis on Pg2

# **Investor's Ready Reckoner**

Key Domestic & Global Indicators

Stock Watch: Latest investment recommendations on 150+ stocks

Refer Pg7 onwards

**Top Picks** 

Company	Sector	Rating	CMP (₹)	Target (₹)	Upside (%)
Avenue Supermarts	Others	Accumulate	2,191	2,395	9.3
Nestle India	FMCG	Accumulate	17,023	17,355	1.9
Asian Paints	Paints	Вυу	1,624	2,118	30.4
Bata India	Cement	В∪у	1,247	1,650	32.3

More Top Picks on Pg3

Domestic Indices	Chg (%)	(Pts)	(Close)
BSE Sensex	9.0	2,476	30,067
Nifty	8.8	708	8,792
Mid Cap	5.4	552	10,771
Small Cap	4.1	388	9,797
Bankex	10.7	2,115	21,868

Global Indices	Chg (%)	(Pts)	(Close)
Dow Jones	-0.1	-26	22,654
Nasdaq	-0.3	-26	7,887
FTSE	2.2	126	5,707
Nikkei	2.0	374	18,950
Hang Seng	2.1	504	24,253
Shanghai Com	2.1	57	2,821

Advances / Declines	BSE	NSE
Advances	1,843	1,549
Declines	544	335
Unchanged	189	97

Volumes (₹ Cr)	
BSE	2,350
NSE	52,667

Net Inflows (₹ Cr)	Net	Mtd	Ytd
FII	(3,802)	(62434)	(52,235)
*MFs	2,709	23,857	32,291

Top Gainers	Price (₹)	Chg (%)
HINDALCO	105	17.7
M&M	321	14.4
AUROPHARMA	446	16.5
GUJALKALI	304	20.0
INDUSINDBK	384	22.6

Top Losers	Price (₹)	Chg (%)
Inoxleisur	238	-8.1
SADBHAV	25	-3.9
EDELWEISS	40	-5.0
KNRCON	180	-5.6
FCONSUMER	6	-4.9
4 107 0000		

As on April 07, 2020



### **News Analysis**

# States can borrow Rs 3.2 trillion in April-Dec after discussions with RBI

The Centre has allowed states to borrow 50 per cent of their 2020-21 combined borrowing limit in April-December, according to a finance ministry letter to the Reserve Bank of India (RBI).

The amount that the states have been given permission to raise through open market borrowings is a little more than Rs 3.2 trillion.

The letter stated that the RBI will decide with states on the details of the borrowings, and further consent on raising borrowings will be processed on receiving further information from the states. The states can avail of this window at any time between April and December, after discussions with the RBI.

#### **Economic and Political News**

- NBFC-MFIs seek clarity from RBI on 3-month moratorium on loans
- RBI relaxes overdraft facility norms for states, UTs until September 30
- Oil moves higher with impact of possible output cuts in focus

## **Corporate News**

- Cash-strapped DHFL not to make any payment to lenders, bondholders as it is going through resolution process.
- Total SA enters into a joint venture with Adani Green, invests Rs 3,707cr
- Tata Power Solar bags 300 MW plant project from NTPC worth Rs 1,730
- Arcelor Mittal and SBI borrower Uttam Galva defaults on Rs 664-cr loan



# **Top Picks**

Company	Market Cap (₹ Cr)	CMP (₹)	Target (₹)	Upside (%)	Rationale
Hawkins Cooker	2,087	3,944	5,500	39.4	We forecast HCL to report healthy top-line CAGR of ~14% to `976cr over FY19-22E on the back of government initiatives, new product launches, strong brand name and wide distribution network. On the bottom-line front, we estimate ~23% CAGR to `100cr due to strong revenue and operating margin improvement
Asian Paints	1,55,779	1,624	2,118	30.4	Asian Paints (APL) is India's largest paints company. We expect APL to report healthy bottom-line CAGR of ~19% over FY2019-22E due to leadership position, strong brand, wide distribution network (60,000+ dealers across the country) and improvement in operating margins (back of falling crude prices).
Bata India	16,029	1,247	1,650	32.3	We expect Bata India to report net revenue CAGR of ~11% to ~`3,974cr over FY2019-22E mainly due to increasing brand consciousness among Indian consumers, new product launches, higher number of store additions in tier II/ III cities and focus on high growth women's segment. Further, on the bottom-line front, we expect CAGR of ~20% to ₹562cr over the same period on the back of margin improvement (increasing premium product sales).
Nestle India	1,64,131	17,023	17,355	1.9	Nestle India Ltd (Nestle) manufactures and sells a variety of food products such as Milk & Nutrition, Prepared Dishes & Cooking Aids, Powdered & Liquid Beverages and Confectionery. Going forward, we expect healthy growth and profitability on the back of strong brand recall, wide distribution network (4.6mn outlets across India) and new product launches.
Hindustan Unilever	5,29,218	2,445	2,461	0.7	Hindustan Unilever Ltd (HUL) is engaged in manufacturing of branded and packaged FMCG products. We expect HUL to report healthy bottomline CAGR of ~12% over FY2019-22E due to healthy volume growth on the back of strong brand, wide distribution network
Colgate Palmolive	35,856	1,318	1,450	10.0	We believe that the company should ultimately be able to see sharper market share gain in toothpastes segment on the back of higher adspend and re-launch of Colgate Strong Teeth (decent traction seen in last quarter)
Avenue Supermarts	1,41,957	2,191	2,395	9.3	Avenue Supermarts owns and operates the supermarket chain 'D-MART'. Focused on value retailing, it offers a wide range of fast-moving consumer (food and non-food) products, general merchandise and apparel.We expect DMART to report consolidated revenue/PAT CAGR of 18%/26%, respectively over FY2019-22E.
P&G Hygiene	33,933	10,453	11,670	11.6	P&GHH manufactures, distributes and markets three major brands in India – Whisper, Vicks, and Old Spice. Sanitary Pads having less than 20% market penetration leaves immense growth opportunity for Whisper.  Going forward, we expect healthy growth and profitability on the back of strong brand, wide distribution network and new product launches.

# Market Outlook

April 08, 2020



# Continue....

Company	Market Cap (₹ Cr)	CMP (₹)	Target (₹)	Upside (%)	Rationale
lpca Lab	19,254	1,524	1,900	24.7	54% of revenue comes from domestic generic and API business. Generics and API continues to provide revenue growth for Ipca. Expected to outperform the Indian Pharmaceutical market(IPM) by 8%-10% p.a in FY 22.
Bharti Airtel	2,56,438	470	492	4.7	Telecom operators have increased tariffs by ~35% in Nov'19. There is a possibility of another round of tariff hikes by telecom companies in FY21 given that tariffs are still very low. If Vodafone Idea goes out of business, Bharti would benefit significantly from addition of subscribers.
Dr Lal Path Lab	11,567	1,389	1,768	27.3	Dr. Lal Pathlabs is a leading Pathology center in India. It is the market leader in Delhi with $\sim 25\%$ market share. We are positive on the long-term prospects of the company given expected long term growth rates of $\sim 15\%$ CAGR and stable margins profile.



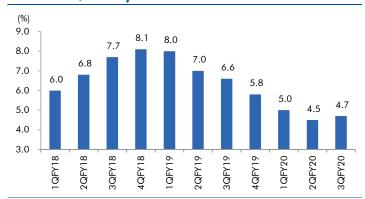
# **Fundamental Call**

Company	Market Cap (₹ Cr)	CMP (₹)	Target (₹)	Upside (%)	Rationale
CCL Products	2,361	177	360	102.9	CCL is likely to maintain the strong growth trajectory over FY18-20 backed by capacity expansion and new geographical foray
LT Finance Holding	10,796	54	150	178.6	L&T Fin's new management is on track to achieve ROE of 18% by 2020 and recent capital infusion of `3000cr would support advance growth.
Inox Wind	427	19	NA	NA	We expect Inox Wind to report exponential growth in top-line and bottom-line over FY19-20E. The growth would be led by changing renewable energy industry dynamics in favor of wind energy segment viz. changes in auction regime from Feed-In-Tariff (FIT) to reverse auction regime and Government's guidance for 10GW auction in FY19 and FY20 each.
Jindal Steel & Power Limited	8,298	81	NA	NA	We expect JSPL's top line to grow at 27% CAGR over FY19-FY20 on the back of strong steel demand and capacity addition. On the bottom line front, we expect JSPL to turn in to profit by FY19 on back of strong operating margin improvement.
RBL Bank	5,911	116	NA	NA	We believe advance to grow at a healthy CAGR of 35% over FY18-20E. Below peers level ROA (1.2% FY18) to expand led by margin expansion and lower credit cost.
Shriram Transport Finance	12,180	537	NA	NA	SHTF is in the sweet spot with benefits from stronger CV volumes, NIMs unaffected by rising bond yields on the back of stronger pricing power and an enhancing ROE by 750bps over FY18-20E, supported by decline in credit cost.
Amber Enterprise	3,741	1,190	NA	NA	Market leader in the room air conditioner (RAC) outsourced manufacturing space in. It is a one-stop solutions provider for the major brands in the RAC industry and currently serves eight out of the 10 top RAC brands in India
Safari Industries	921	412	492	19.4	Third largest brand play in luggage segment Increased product offerings and improving distribution network is leading to strong growth in business. Likely to post robust growth for next 3-4 years
Ultratech Cement	94,471	3,273	5,373	64.2	Post merger of Century textile's cement division of 13.4mn TPA from H2FY20 company will have ~110mn TPA of capacity with a dominant position in West and central India. We are positive on the long term prospects of the Company given ramp up from acquired capacities and pricing discipline in the industry. Reduction in tax rate for domestic companies to 22% from 30% will improve profitability for the company.
ICICI Bank	2,11,082	326	440	34.9	Well capitalized with CAR of 18.1% which gives sufficient room to grow asset base. Faster resolution of NPA would reduce provision cost, which would help to report better ROE.
KEI Industries	2,774	310	400	29.1	High order book execution in EPC segment, rising B2C sales and higher exports to boost the revenues and profitability
GMM Pfaudler	3,957	2,707	3,437	27.0	Post the GMM Pfaudler (CMP INR 2542.5) Q3FY20 numbers we are introducing our FY22 EPS estimate of INR 114.5. We raise our target price to INR 2864 (25xFY22E EPS estimate)



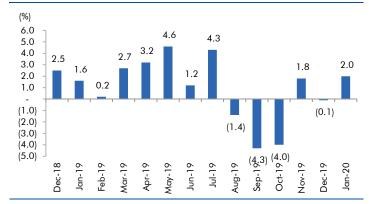
## Macro watch

#### **Exhibit 1: Quarterly GDP trends**



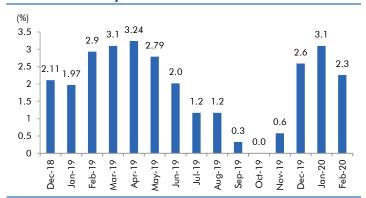
Source: CSO, Angel Research

#### **Exhibit 2: IIP trends**



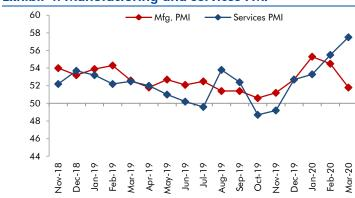
Source: MOSPI, Angel Research

#### **Exhibit 3: Monthly CPI inflation trends**



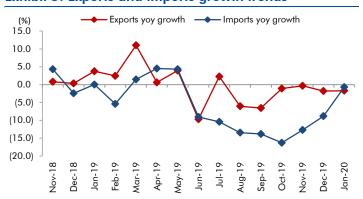
Source: MOSPI, Angel Research

### **Exhibit 4: Manufacturing and services PMI**



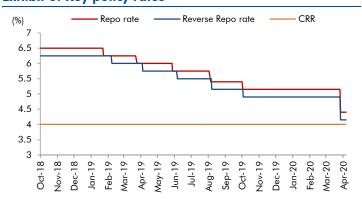
Source: Market, Angel Research; Note: Level above 50 indicates expansion

#### **Exhibit 5: Exports and imports growth trends**



Source: Bloomberg, Angel Research As of 06 April, 2020

#### **Exhibit 6: Key policy rates**

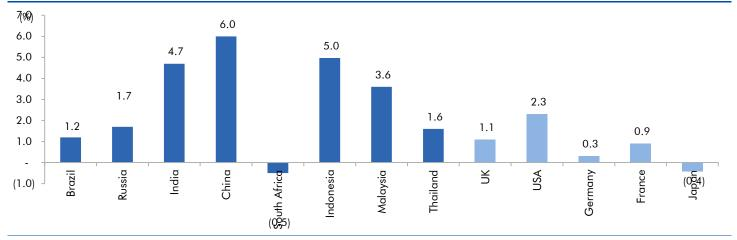


Source: RBI, Angel Research



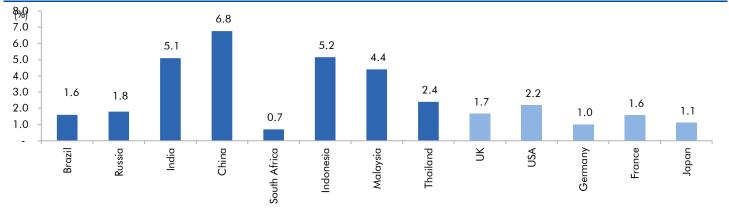
# Global watch

Exhibit 1: Latest quarterly GDP Growth (%, yoy) across select developing and developed countries



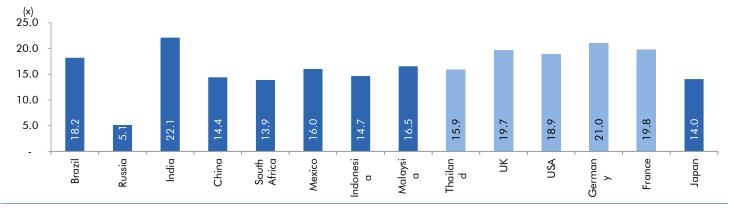
Source: Bloomberg, Angel Research

Exhibit 2: 2017 GDP Growth projection by IMF (%, yoy) across select developing and developed countries



Source: IMF, Angel Research

Exhibit 3: One year forward P-E ratio across select developing and developed countries



Source: IMF, Angel Research As of 18 March, 2020





Exhibit 4: Relative performance of indices across globe

				Returns (	%)
Country	Name of index	Closing price	1M	3M	1YR
Brazil	Bovespa	72254	-31.5	-38.6	-23.5
Russia	Micex	2573	-8.8	-16.4	1.2
India	Nifty	8084	-27.4	-34.2	-31.0
China	Shanghai Composite	2764	-8.2	-10.4	-14.9
South Africa	Top 40	40739	-14.4	-20.3	-23.2
Mexico	Mexbol	33591	-21.8	-24.7	-25.4
Indonesia	LQ45	702	-23.9	-31.2	-31.5
Malaysia	KLCI	1331	-10.7	-17.4	-19.1
Thailand	SET 50	767	-16.1	-27.9	-30.0
USA	Dow Jones	21413	-17.4	-25.2	-18.3
UK	FTSE	5415	-19.4	-29.0	-27.0
Japan	Nikkei	17820	-15.5	-23.2	-18.0
Germany	DAX	9576	-20.1	-27.6	-19.9
France	CAC	4186	-22.4	-30.7	-23.5

Source: Bloomberg, Angel Research As of 06 April, 2020



**Exhibit 7: Historical Angel Top Picks/Fundamental Calls** 

Date Added	Top Picks/Fundamental	Stocks	Reco Price	Target/Revised Price	Current Status
06-04-2020	Top Picks	Dr.Lal Path Labs	1,384	1,768	Open
06-04-2020	Top Picks	Ipca Labs	1,332	1,900	Open
06-04-2020	Top Picks	Bharti Airtel	421	492	Open
02-04-2020	Top Picks	P&G Hygiene	10,161,	11,670	Open
30-03-2020	Top Picks	Nestle India	15,091	17,355	Open
30-03-2020	Top Picks	Hindustan Unilever	2,140	2,461	Open
06-04-2020	Top Picks	Colgate Palmolive	1,241	1,450	Open
30-03-2020	Top Picks	Colgate Palmolive	1,152	1,325	Open
30-03-2020	Top Picks	Avenue Supermart	2,038	2,395	Open
11-03-2020	Top Picks	Asian Paints	1,864	2,118	Open
30-03-2020	Fundamental	Ultratech Cement	3,148	5,373	Hold
30-10-2019	Top Picks	Ultratech Cement	4,481	5,373	Open
25-02-2020	Top Picks	Larsen Toubro	1,250		Closed(25/02/2020)
29-10-2019	Top Picks	Larsen Toubro	1,365	1,689	Open
06-04-2020	Top Picks	Hawkins Cooker	3,860	5,500	Open
28-01-2020	Top Picks	Hawkins Cooker	4,332	4,732	Open
13-01-2020	Top Picks	Hawkins Cooker	3,591	4,353	Open
06-06-2019	Fundamental	Inox Wind	55	.,	Hold
10-08-2018	Top Picks	Inox Wind	107	127	Open
08-11-2019	Top Picks	TTK Prestige	6075	127	Closed(08/11/2019)
30-11-2018	Top Picks	TTK Prestige	7,206	8,200	Open
09-08-2018	Top Picks	TTK Prestige	6,206	7,500	Open
07-10-2019	Fundamental	Aurobindo Pharma	460	7,300	Closed(07/10/2019)
26-09-2019	Fundamental	Aurobindo Pharma	610		Hold
07-09-2019	Top Picks	Aurobindo Pharma	759	870	Open
06-07-2018	Top Picks	Aurobindo Pharma	603	780	Open
11-03-2020	Top Picks	RBL Bank	227	700	Hold
31-10-2019	Top Picks	RBL Bank	312	410	Open
22-07-2019	Top Picks	RBL Bank	500	650	Open
04-04-2019	Top Picks	RBL Bank	649	775	
					Open
30-08-2018	Top Picks	RBL Bank	626	690 670	Open
06-07-2018	Top Picks	RBL Bank	565	6/0	Open
02-12-2019	Fundamental	Yes Bank	64		Closed(02/12/2019)
18-07-2019	Fundamental	Yes Bank	98		Hold
30-04-2019	Fundamental	Yes Bank	168	000	Hold
25-01-2019	Top Picks	Yes Bank	214	280	Open
27-07-2019	Top Picks	Yes Bank	370	435	Open
06-07-2018	Top Picks	Yes Bank	348	418	Open
05-10-2019	Fundamental	Jindal Steel & Power	94		Hold
24-05-2019	Top Picks	Jindal Steel & Power	152	250	Open
07-02-2019	Top Picks	Jindal Steel & Power	135	249	Open
15-11-2018	Top Picks	Jindal Steel & Power	175	320	Open
30-06-2018	Top Picks	Jindal Steel & Power	222	350	Open
11-03-2020	Top Picks	Shriram Transport Finance Com	987		Hold
05-02-2020	Top Picks	Shriram Transport Finance Com	1,047	1410	Open
22-01-2020	Fundamental	Shriram Transport Finance Com	1,090	1410	Hold
30-10-2019	Top Picks	Shriram Transport Einance Com	1,156	1410	Open
07-08-2019	10p i icks	Shriram Transport Finance Com	1,130	1410	Орен

# **Market Outlook**

April 08, 2020



 25-05-2019
 Top Picks
 Shriram Transport Finance Com
 1,106
 1470
 Open

 20-06-2018
 Top Picks
 Shriram Transport Finance Com
 1,466
 1,764
 Open

Source: Company, Angel Research

## **Exhibit 8: Historical Angel Top Picks/Fundamental Calls**

Current Status	Target/Revised Price	Reco Price	Stocks	Top Picks/Fundamental	Date Added
Open	1,650	1,190	Bata India	Top Picks	06-04-2020
Open	1,800	1,411	Bata India	Top Picks	12-03-2020
Closed(06/02/2020)		1,856	Bata India	Fundamental	06-02-2020
Hold	1,865	1,538	Bata India	Fundamental	03-09-2019
Open	1,525	1,310	Bata India	Top Picks	03-08-2019
Open	1,479	1,189	Bata India	Top Picks	13-02-2019
Open	1,243	1,008	Bata India	Top Picks	03-11-2018
Open	1,007	918	Bata India	Top Picks	30-07-2018
Open	955	842	Bata India	Top Picks	23-07-2018
Open	948	862	Bata India	Top Picks	01-07-2018
Open	896	779	Bata India	Top Picks	18-06-2018
Hold	1,830	1,221	Amber Enterprises	Fundamental	30-03-2020
Open	1,830	1,540	Amber Enterprises	Top Picks	31-01-2020
Hold		1,209	Amber Enterprises	Fundamental	09-01-2020
Open	1100	901	Amber Enterprises	Top Picks	25-09-2019
Open	910	637	Amber Enterprises	Top Picks	16-02-2019
Open	1135	939	Amber Enterprises	Top Picks	08-08-2018
Open	1,230	1,026	Amber Enterprises	Top Picks	14-06-2018
Closed(07/11/2019)		580	M&M	Top Picks	07-11-2019
Open	724	550	M&M	Top Picks	09-08-2019
Open	850	626	M&M	Top Picks	15-02-2019
Open	1050	918	M&M	Top Picks	07-06-2018
Open	990	860	M&M	Top Picks	04-05-2018
Closed(22/01/2020)		1244	HDFC Bank	Fundamental	22-01-2020
Hold	1390	1278	HDFC Bank	Fundamental	20-01-2020
Open	1390	1241	HDFC Bank	Top Picks	23-10-2019
Open	2620	2264	HDFC Bank	Top Picks	23-07-2019
Open	2500	2145	HDFC Bank	Top Picks	22-01-2019
Open	2350	2158	HDFC Bank	Top Picks	24-07-2018
Open	2315	1944	HDFC Bank	Top Picks	02-05-2018
Closed(17/08/2018)	1016	573	Matrimony.com Ltd	Top Picks	04-05-2018
Open	984	781	Matrimony.com Ltd	Top Picks	20-04-2018
Closed(31/01/2020)		138	Parag Milk Foods Limited	Top Picks	31-01-2020
Open	200	149	Parag Milk Foods Limited	Top Picks	25-10-2019
Open	306	190	Parag Milk Foods Limited	Top Picks	07-08-2019
Open	359	211	Parag Milk Foods Limited	Top Picks	12-02-2019
Open	330	256	Parag Milk Foods Limited	Top Picks	06-11-2018
Open	410	310	Parag Milk Foods Limited	Top Picks	15-05-2018

**Exhibit 9: Historical Angel Top Picks/Fundamental Calls** 

Date Added	Top Picks/Fundamental	Stocks	Reco Price	Target/Revised Price	Current Status
16-04-2018	Top Picks	Parag Milk Foods Limited	249	333	Open
06-04-2020	Fundamental	GMM Pfaudler Limited	2,597	3,437	Hold
29-02-2020	Top Picks	GMM Pfaudler Limited	2,528	3,437	Open
19-02-2020	Fundamental	GMM Pfaudler Limited	3,255	3,437	Hold
07-02-2020	Top Picks	GMM Pfaudler Limited	2,925	3,437	Open
04-02-2020	Fundamental	GMM Pfaudler Limited	2,979		Hold
29-01-2020	Top Picks	GMM Pfaudler Limited	2,528	2,864	Open
15-01-2020	Fundamental	GMM Pfaudler Limited	1,986		Hold
19-11-2019	Top Picks	GMM Pfaudler Limited	1688	2059	Open
23-09-2019	Top Picks	GMM Pfaudler Limited	1520	1740	Open
11-06-2019	Top Picks	GMM Pfaudler Limited	1470	1570	Open
13-03-2019	Top Picks	GMM Pfaudler Limited	1265	1400	Open
27-08-2018	Top Picks	GMM Pfaudler Limited	1,170	1,287	Open
18-08-2018	Top Picks	GMM Pfaudler Limited	1,024	1,200	Open
07-08-2018	Top Picks	GMM Pfaudler Limited	984	1,100	Open
29-06-2018	Fundamental	GMM Pfaudler Limited	932	1,020	Open
14-05-2018	Fundamental	GMM Pfaudler Limited	818	900	Open
06-04-2018	Fundamental	GMM Pfaudler Limited	712	861	Open
06-12-2019	Fundamental	Ashok Leyland	75		Closed(06/12/2019)
06-06-2019	Fundamental	Ashok Leyland	70		Hold
17-08-2018	Top Picks	Ashok Leyland	128	156	Open
07-03-2018	Fundamental	Ashok Leyland Ltd	139	163	Closed (26/04/2018)
16-12-2019	Fundamental	Greenply Industries	160		Closed(16/12/2019)
31-05-2018	Fundamental	Greenply Industries	256	364	Open
03-03-2018	Fundamental	Greenply Industries	340	395	Open
30-03-2020	Fundamental	Safari Industries	392	492	Hold
24-03-2020	Top Picks	Safari Industries	328	492	Open
43816	Top Picks	Safari Industries	623	807	Open
27-08-2018	Top Picks	Safari Industries	974	1,071	Open
14-08-2018	Top Picks	Safari Industries	868	1,000	Open
07-08-2018	Top Picks	Safari Industries	788	870	Open
16-07-2018	Top Picks	Safari Industries	693	800	Open
16-04-2018	Top Picks	Safari Industries	651	750	Open
21-02-2018	Top Picks	Safari Industries	532	650	Open
31-05-2018	Top Picks	HSIL Ltd	348		Closed (31/05/2018)
16-02-2018	Top Picks	HSIL Ltd	433	510	Open
04-11-2019	Fundamental	Elantas Beck India Ltd.	2500		Closed(04/11/2019)
	Fundamental	Elantas Beck India Ltd.	2155	2500	Open

**Exhibit 10: Historical Angel Top Picks/Fundamental Calls** 

Current Statu	Target/Revised Price	Reco Price	Stocks	Top Picks/Fundamental	Date Added
Hole	440	311	ICICI Bank	Fundamental	01-04-2020
Орег	590	497	ICICI Bank	Top Picks	02-03-2020
Hole	590	536	ICICI Bank	Fundamental	27-01-2020
Орег	590	526	ICICI Bank	Top Picks	09-12-2019
Орег	532	437	ICICI Bank	Top Picks	29-10-2019
Орег	490	431	ICICI Bank	Top Picks	25-05-2019
Орег	460	343	ICICI Bank	Top Picks	15-02-2019
Орег	411	307	ICICI Bank	Top Picks	30-07-2018
Орег	416	352	ICICI Bank	Top Picks	01-02-2018
Closed(06/03/2020		75	Aditya Birla Capital	Fundamental	06-03-2020
Орег	118	93	Aditya Birla Capital	Fundamental	06-09-2019
Орег	118	89	Aditya Birla Capital	Top Picks	09-08-2019
Орег	130	102	Aditya Birla Capital	Top Picks	04-06-2019
Орег	218	167	Aditya Birla Capital	Top Picks	01-02-2018
Орег	360	278	CCL Products	Fundamental	04-01-2018
Closed (29/01/2020		1,449	Nilkamal Ltd	Fundamental	03-01-2018
Орег	2178	1880	Nilkamal Ltd	Fundamental	03-01-2018
Closed (15/01/2018	850	693	Capital First Ltd	Fundamental	01-01-2018
Closed	247	205	Shreyans Industries Ltd	Fundamental	30-12-2017
Closed (09/05/2018	160		Prism Cement Ltd	Fundamental	09-05-2018
	131	118	Prism Cement Ltd	Fundamental	21-12-2017
Closed (17/01/2018	114	92	Menon Bearings Limited	Fundamental	18-12-2017
Closed (09/02/2018	244	188	Ruchira Papers Ltd.	Top Picks	14-12-2017
Closed(17/05/2018		280	Century Plyboards India	Top Picks	17-05-2018
Орег	400	317	Century Plyboards India	Top Picks	28-11-2017
Closed(18/06/2018		85	LT Foods	Top Picks	19-12-2017
	96	74	LT Foods	Top Picks	06-11-2017
Closed (01/12/2017	1277	1111	Endurance Technologies Ltd	Fundamental	16-10-2017
Closed (30/01/2020		154	GIC Housing	Fundamental	30/01/2020
Hole		252	GIC Housing	Fundamental	06-06-2019
Орег	655	533	GIC Housing	Top Picks	11-09-2017
Closed (28/01/2020		29	Music Broadcast Limited	Fundamental	28-01-2020
Hole		58	Music Broadcast Limited	Fundamental	06-06-2019
Орег	475	404	Music Broadcast Limited	Top Picks	10-10-2017
Орег	434	368	Music Broadcast Limited	Top Picks	20-07-2017
Hole			L&T Finance Holding	Fundamental	
Орег	210	171	L&T Finance Holding	Fundamental	03-05-2018
Closed (28/8/2017	179	149	L&T Finance Holdings Ltd	Fundamental	07-07-2017

**Exhibit 11: Historical Angel Top Picks/Fundamental Calls** 

0/ 07 0017		Stocks	Reco Price	Target/Revised Price	Current Status
06-07-2017	Fundamental	Syngene International	478	564	Closed (1/3/2018)
28-01-2020	Top Picks	Maruti	7,065		Closed(28/01/2020)
30-07-2019	Top Picks	Maruti	5558	7,783	Open
29-10-2018	Top Picks	Maruti	6705	8,552	Open
27-07-2017	Top Picks	Maruti	9315	10820	Open
05-06-2017	Top Picks	Karur Vysya Bank	127	100	Closed (12/03/2018)
06-04-2020	Fundamental	KEI Industries	295	400	Hold
19-03-2020	Top Picks	KEI Industries	257	400	Open
21-01-2020	Top Picks	KEI Industries	517	658	Open
13-11-2019	Fundamental	KEI Industries	542		Hold
07-08-2019	Top Picks	KEI Industries	464	556	Open
12-02-2019	Top Picks	KEI Industries	349	486	Open
23-05-2018	Top Picks	KEI Industries	481	589	Open
21-05-2018	Top Picks	KEI Industries	433	508	Open
25-01-2018	Top Picks	KEI Industries	400	486	Open
04-01-2017	Top Picks	KEI Industries	167	207	Open
31-05-2018	Top Picks	Alkem Lab	1978		Closed (31/05/2018)
01-12-2016	Top Picks	Alkem Lab	1700	2441	Open
17-10-2016	Top Picks	Asian Granito	267	534	Closed (18/02/2018)
17-05-2018	Top Picks	TV Today Network	460		Closed (17/05/2018)
04-08-2016	Top Picks	TV Today Network	297	603	Open
30-01-2019	Fundamental	DHFL	162		Closed(30/01/2019)
05-04-2016	Top Picks	DHFL	189	720	Open
25-06-2018	Top Picks	Navkar Corporation	207		Closed(25/06/2018)
05-01-2016	Top Picks	Navkar Corporation	207	265	Open
09-12-2019	Top Picks	Blue Star	813		Closed(09/12/2019)
08-12-2015	Top Picks	Blue Star	357	867	Open
29-01-2020	Fundamental	Siyaram Silk Mills	229		Closed(28/01/2020)
06-06-2019	Fundamental	Siyaram Silk Mills	337		Hold
30-10-2015	Top Picks	Siyaram Silk Mills	186	851	Open



Research Team Tel: 022 - 39357800 E-mail: research@angelbroking.com Website: <u>www.angelbroking.com</u>

#### **DISCLAIMER:**

Angel Broking Limited (hereinafter referred to as "Angel") is a registered Member of National Stock Exchange of India Limited, Bombay Stock Exchange Limited, Metropolitan Stock Exchange Limited, Multi Commodity Exchange of India Ltd and National Commodity & Derivatives Exchange Ltd It is also registered as a Depository Participant with CDSL and Portfolio Manager and Investment Adviser with SEBI. It also has registration with AMFI as a Mutual Fund Distributor. Angel Broking Limited is a registered entity with SEBI for Research Analyst in terms of SEBI (Research Analyst) Regulations, 2014 vide registration number INH000000164. Angel or its associates has not been debarred/ suspended by SEBI or any other regulatory authority for accessing /dealing in securities Market. Angel or its associates/analyst has not received any compensation / managed or co-managed public offering of securities of the company covered by Analyst during the past twelve months.

This document is solely for the personal information of the recipient, and must not be singularly used as the basis of any investment decision. Nothing in this document should be construed as investment or financial advice. Each recipient of this document should make such investigations as they deem necessary to arrive at an independent evaluation of an investment in the securities of the companies referred to in this document (including the merits and risks involved), and should consult their own advisors to determine the merits and risks of such an investment.

Reports based on technical and derivative analysis center on studying charts of a stock's price movement, outstanding positions and trading volume, as opposed to focusing on a company's fundamentals and, as such, may not match with a report on a company's fundamentals. Investors are advised to refer the Fundamental and Technical Research Reports available on our website to evaluate the contrary view, if any

The information in this document has been printed on the basis of publicly available information, internal data and other reliable sources believed to be true, but we do not represent that it is accurate or complete and it should not be relied on as such, as this document is for general guidance only. Angel Broking Limited or any of its affiliates/ group companies shall not be in any way responsible for any loss or damage that may arise to any person from any inadvertent error in the information contained in this report. Angel Broking Limited has not independently verified all the information contained within this document. Accordingly, we cannot testify, nor make any representation or warranty, express or implied, to the accuracy, contents or data contained within this document. While Angel Broking Limited endeavors to update on a reasonable basis the information discussed in this material, there may be regulatory, compliance, or other reasons that prevent us from doing so.

This document is being supplied to you solely for your information, and its contents, information or data may not be reproduced, redistributed or passed on, directly or indirectly.

Neither Angel Broking Limited, nor its directors, employees or affiliates shall be liable for any loss or damage that may arise from or in connection with the use of this information.